

Memorandum for 1388 Bancroft Parking Study

To: City of San Leandro

From: Dixon Resources Unlimited (DIXON)

Date: May 3, 2021

Subject: Memorandum for 1388 Bancroft Parking Study

Context

The City of San Leandro commissioned DIXON to conduct an on-street parking study for 50 block faces around 1388 Bancroft Ave. In September 2020, the San Leandro City Council approved a 42-unit residential project at 1388 Bancroft and required the project developer to provide a parking management plan ("PMP"). The parking study is intended to provide occupancy and turnover data to City Council and the general public to inform them of the parking impacts within the area of the development.

Methodology

DIXON collected parking data to demonstrate the current on-street parking conditions for 50 block faces around the 1388 Bancroft Ave proposed development site (see below image).



Parking data was collected for two Wednesdays (3/3, 3/10), two Thursdays (3/4, 3/11), and two Saturdays (3/6, 3/13) in March 2021. This data was then used to calculate parking occupancy and



parking turnover values for the individual dates as well as the averages for Wednesday, Thursday, and Saturday. Parking inventory information was also collected to provide accurate occupancy results. Results for the parking study were calculated down to the block face level for assessment.

Partial license plate information was collected three times each day, on each block face in the study area, during morning, afternoon, and evening collection times. The license plate information was then used to calculate the average occupancy value and turnover time for the study area. Block faces with a parking occupancy rate greater than 85% is considered approaching the parking limit threshold. Parking occupancy rates less than 85% is considered as having adequate parking supply to address the parking impacts of the 1388 Bancroft project.

Key Results

The parking study concisely shows ample parking available to the residents within the 1388 Bancroft area during all portions of the day, regardless of the day of the week, and, the results continue to demonstrate that most, if not all, residents can park within a reasonable walking distance (up to 800 feet, which is equivalent to approximately 1 or 2 blocks) of their residence.

The results of the parking study show that the parking occupancy surrounding 1388 Bancroft is low, below 65% in most cases. The parking occupancy map, which displays the aggregated results of the study, demonstrates that there is plenty of available on-street parking in the parking area throughout the day. This is especially true for the immediate block faces around the 1388 Bancroft Ave site. While some block faces occasionally exceeded 85% occupancy rate, they are the exception.

Several notes can be made about the areas around 1388 Bancroft. Joaquin Ave, bounded by Bancroft Ave to the West and San Jose St to the East, demonstrated less than 50% or less parking occupancy for each day of collection during each collection time. Bancroft Ave, bounded by Estudillo Ave to the North and Joaquin Ave to the South, demonstrated 50% or less parking occupancy for every day of collection, except for 1pm on March 11th. Joaquin Ave, bounded by Santa Maria St to the West and Bancroft Ave to the East, demonstrated between 50% occupancy and 85% during all collection time and dates, never exceeding the 85% occupancy mark. Finally, Bancroft Ave, bounded by Joaquin Ave to the North and Juana Ave to the South, consistently demonstrated less than 65% occupancy.

Parking turnover results show more than one third of all vehicles stayed parked all day, with vehicles staying longer on Saturdays compared to the weekdays. Similarly, vehicles parked for shorter time periods during the weekdays. Combined with occupancy data, the area around 1388 Bancroft displayed a predictable pattern of higher occupancy in the morning, lower occupancy in the afternoon, and occupancy levels returning to their higher levels in the evening.



Parking Area: San Leandro

Collection Range: 3/3/21, 3/4/21, 3/6/21 3/10/21, 3/11/21, and 3/13/21

Table 1.1 Turnover by Date and Block-Face

| Location | Street | Date | 0-4 Hours % | 4-9 Hours % | >9 Hours % |
|--------------|------------------------------------------|------------------------------|-------------|-------------|------------|
| | | Wednesday, March 3, 2021 | 16.7% | 16.7% | 66.7% |
| | | Thursday, March 4, 2021 | 36.4% | 36.4% | 27.3% |
| | Dolores Ave-(Bancroft | Saturday, March 6, 2021 | 16.7% | 16.7% | 66.7% |
| | Ave)- Juana Ave | Wednesday, March 10, 2021 | 44.4% | 33.3% | 22.2% |
| | | Thursday, March 11, 2021 | 40.0% | 40.0% | 20.0% |
| | | Saturday, March 13, 2021 | 66.7% | 8.3% | 25.0% |
| Bancroft Ave | | Wednesday, March 3, 2021 | 100.0% | 0.0% | |
| | | Thursday, March 4, 2021 | 60.0% | 40.0% | 0.0% |
| | Estudillo Ave-(Bancroft | Saturday, March 6, 2021 | 100.0% | 0.0% | |
| | Ave)-Joaquin Ave | Wednesday, March 10, 2021 | 66.7% | 33.3% | 0.0% |
| | | Thursday, March 11, 2021 | 80.0% | 20.0% | 0.0% |
| | | Saturday, March 13, 2021 | 83.3% | 0.0% | 16.7% |
| | Joaquin Ave-(Bancroft Ave)-Juana Ave | Wednesday, March 3, 2021 | 50.0% | 50.0% | 0.0% |

Report Run on 5/3/2021 Page 1 of 29

 $[\]ensuremath{^*}$ Occupancies over 85% are highlighted.

^{**} Cells that are blank represent absent data.



Parking Area: San Leandro

| Location | Street | Date | 0-4 Hours % | 4-9 Hours % | >9 Hours % |
|---------------|------------------------------------------|------------------------------|-------------|-------------|------------|
| | | Thursday, March 4, 2021 | 25.0% | 75.0% | 0.0% |
| | | Saturday, March 6, 2021 | 50.0% | 50.0% | |
| | Joaquin Ave-(Bancroft Ave)-Juana Ave | Wednesday, March 10, 2021 | 25.0% | 75.0% | 0.0% |
| | | Thursday, March 11, 2021 | 50.0% | 50.0% | 0.0% |
| | | Saturday, March 13, 2021 | 66.7% | 0.0% | 33.3% |
| | Juana Ave-(Bancroft Ave | Wednesday, March 3, 2021 | 87.5% | 12.5% | 0.0% |
| Bancroft Ave | | Thursday, March 4, 2021 | 88.9% | 11.1% | 0.0% |
| balleroft Ave | | Saturday, March 6, 2021 | 0.0% | 33.3% | 66.7% |
| |)- Joaquin Ave | Wednesday, March 10, 2021 | 71.4% | 0.0% | 28.6% |
| | | Thursday, March 11, 2021 | 75.0% | 0.0% | 25.0% |
| | | Saturday, March 13, 2021 | 25.0% | 50.0% | 25.0% |
| | | Wednesday, March 3, 2021 | 100.0% | 0.0% | 0.0% |
| | Juana Ave-(Bancroft Ave)-Dolores Ave | Thursday, March 4, 2021 | 66.7% | 0.0% | 33.3% |
| | | Saturday, March 6, 2021 | 20.0% | 20.0% | 60.0% |

 $[\]ensuremath{^*}$ Occupancies over 85% are highlighted.

^{**} Cells that are blank represent absent data.



Parking Area: San Leandro

Collection Range: 3/3/21, 3/4/21, 3/6/21 3/10/21, 3/11/21, and 3/13/21

| Location | Street | Date | 0-4 Hours % | 4-9 Hours % | >9 Hours % |
|--------------|----------------------------------------------|------------------------------|-------------|-------------|------------|
| | | Wednesday, March 10, 2021 | 75.0% | 12.5% | 12.5% |
| Bancroft Ave | Juana Ave-(Bancroft Ave)-Dolores Ave | Thursday, March 11, 2021 | 40.0% | 0.0% | 60.0% |
| | | Saturday, March 13, 2021 | 70.0% | 20.0% | 10.0% |
| | | Wednesday, March 3, 2021 | 9.1% | 18.2% | 72.7% |
| | | Thursday, March 4, 2021 | 26.7% | 0.0% | 73.3% |
| | San Jose St-(Bridge Road)-San Rafael St | Saturday, March 6, 2021 | 26.7% | 6.7% | 66.7% |
| | | Wednesday, March 10, 2021 | 33.3% | 8.3% | 58.3% |
| | | Thursday, March 11, 2021 | 33.3% | 16.7% | 50.0% |
| Bridge Road | | Saturday, March 13, 2021 | 59.1% | 40.9% | 0.0% |
| | | Wednesday, March 3, 2021 | 66.7% | 11.1% | 22.2% |
| | | Thursday, March 4, 2021 | 44.4% | 22.2% | 33.3% |
| | San Rafael St-(Bridge Road)- San Jose St | Saturday, March 6, 2021 | 33.3% | 22.2% | 44.4% |
| | | Wednesday, March 10, 2021 | 33.3% | 16.7% | 50.0% |
| | | Thursday, March 11, 2021 | 45.5% | 27.3% | 27.3% |

 $[\]ensuremath{^*}$ Occupancies over 85% are highlighted.

Report Run on 5/3/2021 Page 3 of 29

^{**} Cells that are blank represent absent data.



Parking Area: San Leandro

Collection Range: 3/3/21, 3/4/21, 3/6/21 3/10/21, 3/11/21, and 3/13/21

| Location | Street | Date | 0-4 Hours % | 4-9 Hours % | >9 Hours % |
|-------------|-----------------------------------------------|------------------------------|-------------|-------------|------------|
| Bridge Road | San Rafael St-(Bridge Road)- San Jose St | Saturday, March 13, 2021 | 0.0% | 83.3% | 16.7% |
| | | Wednesday, March 3, 2021 | 42.9% | 19.0% | 38.1% |
| | | Thursday, March 4, 2021 | 59.3% | 11.1% | 29.6% |
| Callan Ave | Huff Ave-(Callan Ave)- | Saturday, March 6, 2021 | 42.9% | 28.6% | 28.6% |
| Callali Ave | Bancroft Ave | Wednesday, March 10, 2021 | 33.3% | 20.8% | 45.8% |
| | | Thursday, March 11, 2021 | 30.4% | 21.7% | 47.8% |
| | | Saturday, March 13, 2021 | 18.2% | 31.8% | 50.0% |
| | | Wednesday, March 3, 2021 | 33.3% | 6.7% | 60.0% |
| | | Thursday, March 4, 2021 | 41.2% | 11.8% | 47.1% |
| | Bancroft Ave-(Dolores | Saturday, March 6, 2021 | 40.0% | 13.3% | 46.7% |
| Dolores Ave | Ave)- Santa Maria St | Wednesday, March 10, 2021 | 42.1% | 10.5% | 47.4% |
| | | Thursday, March 11, 2021 | 35.3% | 29.4% | 35.3% |
| | | Saturday, March 13, 2021 | 50.0% | 20.0% | 30.0% |
| | Santa Maria St-(Dolores Ave)-Bancroft Ave | Wednesday, March 3, 2021 | 41.2% | 11.8% | 47.1% |

Report Run on 5/3/2021 Page 4 of 29

 $[\]ensuremath{^*}$ Occupancies over 85% are highlighted.

^{**} Cells that are blank represent absent data.



Parking Area: San Leandro

Collection Range: 3/3/21, 3/4/21, 3/6/21 3/10/21, 3/11/21, and 3/13/21

| Location | Street | Date | 0-4 Hours % | 4-9 Hours % | >9 Hours % |
|---------------|-----------------------------------------------|------------------------------|-------------|-------------|------------|
| | | Thursday, March 4, 2021 | 7.1% | 14.3% | 78.6% |
| | | Saturday, March 6, 2021 | 14.3% | 28.6% | 57.1% |
| Dolores Ave | Santa Maria St-(Dolores Ave)-Bancroft Ave | Wednesday, March 10, 2021 | 62.5% | 12.5% | 25.0% |
| | | Thursday, March 11, 2021 | 47.4% | 26.3% | 26.3% |
| | | Saturday, March 13, 2021 | 12.5% | 31.3% | 56.3% |
| | Bancroft Ave-(Estudillo | Wednesday, March 3, 2021 | 69.6% | 26.1% | 4.3% |
| | | Thursday, March 4, 2021 | 82.8% | 10.3% | 6.9% |
| | | Saturday, March 6, 2021 | 44.4% | 22.2% | 33.3% |
| | Ave)- Santa Maria St | Wednesday, March 10, 2021 | 70.4% | 22.2% | 7.4% |
| Estudillo Ave | | Thursday, March 11, 2021 | 76.0% | 12.0% | 12.0% |
| | | Saturday, March 13, 2021 | 57.9% | 21.1% | 21.1% |
| | | Wednesday, March 3, 2021 | 50.0% | 0.0% | 50.0% |
| | Bancroft Ave-(Estudillo Ave)-San Jose St | Thursday, March 4, 2021 | 25.0% | 12.5% | 62.5% |
| | , | Saturday, March 6, 2021 | 33.3% | 11.1% | 55.6% |

Report Run on 5/3/2021 Page 5 of 29

 $[\]ensuremath{^*}$ Occupancies over 85% are highlighted.

^{**} Cells that are blank represent absent data.



Parking Area: San Leandro

| Location | Street | Date | 0-4 Hours % | 4-9 Hours % | >9 Hours % |
|---------------|-----------------------------------------------|------------------------------|-------------|-------------|------------|
| | | Wednesday, March 10, 2021 | 30.0% | 30.0% | 40.0% |
| | Bancroft Ave-(Estudillo Ave)-San Jose St | Thursday, March 11, 2021 | 33.3% | 33.3% | 33.3% |
| | | Saturday, March 13, 2021 | 55.6% | 11.1% | 33.3% |
| | | Wednesday, March 3, 2021 | 40.0% | 0.0% | 60.0% |
| | | Thursday, March 4, 2021 | 33.3% | 0.0% | 66.7% |
| | Huff Ave-(Estudillo Ave)-Santa Maria St | Saturday, March 6, 2021 | 25.0% | 0.0% | 75.0% |
| Estudillo Ave | | Wednesday, March 10, 2021 | 50.0% | 0.0% | 50.0% |
| Estudiilo Ave | | Thursday, March 11, 2021 | 62.5% | 0.0% | 37.5% |
| | | Saturday, March 13, 2021 | 42.9% | 28.6% | 28.6% |
| | | Wednesday, March 3, 2021 | 100.0% | | |
| | | Thursday, March 4, 2021 | 66.7% | 33.3% | 0.0% |
| | San Jose St-(Estudillo Ave)- Bancroft Ave | Saturday, March 6, 2021 | 50.0% | 50.0% | |
| | | Wednesday, March 10, 2021 | 66.7% | 0.0% | 33.3% |
| | | Thursday, March 11, 2021 | 66.7% | 0.0% | 33.3% |

 $[\]ensuremath{^*}$ Occupancies over 85% are highlighted.

^{**} Cells that are blank represent absent data.



Parking Area: San Leandro

| Location | Street | Date | 0-4 Hours % | 4-9 Hours % | >9 Hours % |
|---------------|--------------------------------------------------|------------------------------|-------------|-------------|------------|
| | San Jose St-(Estudillo Ave)- Bancroft Ave | Saturday, March 13, 2021 | 0.0% | 50.0% | 50.0% |
| | | Wednesday, March 3, 2021 | 23.1% | 23.1% | 53.8% |
| | | Thursday, March 4, 2021 | 14.3% | 28.6% | 57.1% |
| | San Jose St-(Estudillo | Saturday, March 6, 2021 | 10.0% | 20.0% | 70.0% |
| | Ave)- San Rafael St | Wednesday, March 10, 2021 | 18.2% | 18.2% | 63.6% |
| | | Thursday, March 11, 2021 | 35.7% | 35.7% | 28.6% |
| | | Saturday, March 13, 2021 | 0.0% | 35.7% | 64.3% |
| Estudillo Ave | | Wednesday, March 3, 2021 | 54.5% | 9.1% | 36.4% |
| | | Thursday, March 4, 2021 | 44.4% | 11.1% | 44.4% |
| | San Rafael St-(Estudillo | Saturday, March 6, 2021 | 18.2% | 36.4% | 45.5% |
| | Ave)- San Jose St | Wednesday, March 10, 2021 | 42.9% | 28.6% | 28.6% |
| | | Thursday, March 11, 2021 | 62.5% | 12.5% | 25.0% |
| | | Saturday, March 13, 2021 | 54.5% | 9.1% | 36.4% |
| | Santa Maria St- (Estudillo Ave)- Huff Ave | Saturday, March 13, 2021 | 40.0% | 20.0% | 40.0% |

 $[\]ensuremath{^*}$ Occupancies over 85% are highlighted.

^{**} Cells that are blank represent absent data.



Parking Area: San Leandro

Collection Range: 3/3/21, 3/4/21, 3/6/21 3/10/21, 3/11/21, and 3/13/21

| Location | Street | Date | 0-4 Hours % | 4-9 Hours % | >9 Hours % |
|---------------|----------------------------------------------|------------------------------|-------------|-------------|------------|
| | | Wednesday, March 3, 2021 | 55.6% | 27.8% | 16.7% |
| | | Thursday, March 4, 2021 | 68.4% | 10.5% | 21.1% |
| Estudillo Ave | Santa Maria St- (Estudillo Ave)-Bancroft | Saturday, March 6, 2021 | 62.5% | 18.8% | 18.8% |
| Estudillo Ave | Ave Ave | Wednesday, March 10, 2021 | 53.3% | 26.7% | 20.0% |
| | | Thursday, March 11, 2021 | 66.7% | 16.7% | 16.7% |
| | | Saturday, March 13, 2021 | 75.0% | 6.3% | 18.8% |
| | | Wednesday, March 3, 2021 | 30.0% | 10.0% | 60.0% |
| | | Thursday, March 4, 2021 | 44.4% | 0.0% | 55.6% |
| | Callan Ave-(Huff Ave)- | Saturday, March 6, 2021 | 14.3% | 28.6% | 57.1% |
| Huff Ave | Estudillo Ave | Wednesday, March 10, 2021 | 50.0% | 10.0% | 40.0% |
| null Ave | | Thursday, March 11, 2021 | 54.5% | 0.0% | 45.5% |
| | | Saturday, March 13, 2021 | 40.0% | 0.0% | 60.0% |
| | Estudillo Ave-(Huff Ave | Wednesday, March 3, 2021 | 30.8% | 0.0% | 69.2% |
| |)- Callan Ave | Thursday, March 4, 2021 | 23.1% | 7.7% | 69.2% |

Report Run on 5/3/2021 Page 8 of 29

 $[\]ensuremath{^*}$ Occupancies over 85% are highlighted.

^{**} Cells that are blank represent absent data.



Parking Area: San Leandro

| Location | Street | Date | 0-4 Hours % | 4-9 Hours % | >9 Hours % |
|-------------|------------------------------------------------|------------------------------|-------------|-------------|------------|
| | Estudillo Ave-(Huff Ave | Saturday, March 6, 2021 | 23.1% | 15.4% | 61.5% |
| Huff Ave | | Wednesday, March 10, 2021 | 23.1% | 30.8% | 46.2% |
| nun Ave |)- Callan Ave | Thursday, March 11, 2021 | 50.0% | 6.3% | 43.8% |
| | | Saturday, March 13, 2021 | 16.7% | 8.3% | 75.0% |
| | | Wednesday, March 3, 2021 | 42.1% | 42.1% | 15.8% |
| | Bancroft Ave-(Joaquin Ave)- Santa Maria St | Thursday, March 4, 2021 | 47.1% | 17.6% | 35.3% |
| | | Saturday, March 6, 2021 | 42.1% | 31.6% | 26.3% |
| | | Wednesday, March 10, 2021 | 52.6% | 10.5% | 36.8% |
| loaquin Avo | | Thursday, March 11, 2021 | 58.3% | 16.7% | 25.0% |
| Joaquin Ave | | Saturday, March 13, 2021 | 26.7% | 6.7% | 66.7% |
| | | Wednesday, March 3, 2021 | 100.0% | 0.0% | |
| | Bancroft Ave-(Joaquin | Thursday, March 4, 2021 | 100.0% | 0.0% | |
| | Ave)-San Jose St | Saturday, March 6, 2021 | 100.0% | 0.0% | |
| | | Wednesday, March 10, 2021 | 100.0% | | |

 $[\]ensuremath{^*}$ Occupancies over 85% are highlighted.

^{**} Cells that are blank represent absent data.



Parking Area: San Leandro

| Location | Street | Date | 0-4 Hours % | 4-9 Hours % | >9 Hours % |
|--------------|--------------------------|------------------------------|-------------|-------------|------------|
| | Bancroft Ave-(Joaquin | Thursday, March 11, 2021 | 100.0% | | |
| | Ave)-San Jose St | Saturday, March 13, 2021 | 100.0% | | |
| | | Wednesday, March 3, 2021 | 60.0% | 20.0% | 20.0% |
| | | Thursday, March 4, 2021 | 40.0% | 20.0% | 40.0% |
| | San Jose St-(Joaquin Ave | Saturday, March 6, 2021 | 0.0% | 33.3% | 66.7% |
| |)- Bancroft Ave | Wednesday, March 10, 2021 | 33.3% | 33.3% | 33.3% |
| Joaquin Ave | | Thursday, March 11, 2021 | 83.3% | 0.0% | 16.7% |
| Joaquili Ave | | Saturday, March 13, 2021 | 50.0% | 0.0% | 50.0% |
| | | Wednesday, March 3, 2021 | 18.8% | 37.5% | 43.8% |
| | | Thursday, March 4, 2021 | 0.0% | 8.3% | 91.7% |
| | San Jose St-(Joaquin Ave | Saturday, March 6, 2021 | 21.4% | 21.4% | 57.1% |
| |)-San Rafael St | Wednesday, March 10, 2021 | 0.0% | 35.7% | 64.3% |
| | | Thursday, March 11, 2021 | 21.4% | 21.4% | 57.1% |
| | | Saturday, March 13, 2021 | 26.7% | 20.0% | 53.3% |

 $[\]ensuremath{^*}$ Occupancies over 85% are highlighted.

^{**} Cells that are blank represent absent data.



Parking Area: San Leandro

| Location | Street | Date | 0-4 Hours % | 4-9 Hours % | >9 Hours % |
|--------------|-------------------------|------------------------------|-------------|-------------|------------|
| | | Wednesday, March 3, 2021 | 41.7% | 25.0% | 33.3% |
| | | Thursday, March 4, 2021 | 50.0% | 41.7% | 8.3% |
| | San Rafael St-(Joaquin | Saturday, March 6, 2021 | 46.2% | 23.1% | 30.8% |
| | Ave)- San Jose St | Wednesday, March 10, 2021 | 50.0% | 14.3% | 35.7% |
| | | Thursday, March 11, 2021 | 38.9% | 33.3% | 27.8% |
| Joaquin Ave | | Saturday, March 13, 2021 | 25.0% | 33.3% | 41.7% |
| Joaquiii Ave | | Wednesday, March 3, 2021 | 36.8% | 31.6% | 31.6% |
| | | Thursday, March 4, 2021 | 26.3% | 42.1% | 31.6% |
| | Santa Maria St-(Joaquin | Saturday, March 6, 2021 | 42.1% | 31.6% | 26.3% |
| | Ave)-Bancroft Ave | Wednesday, March 10, 2021 | 36.8% | 26.3% | 36.8% |
| | | Thursday, March 11, 2021 | 43.5% | 21.7% | 34.8% |
| | | Saturday, March 13, 2021 | 38.9% | 33.3% | 27.8% |
| Juana Ave | Bancroft Ave-(Juana Ave | Wednesday, March 3, 2021 | 55.6% | 38.9% | 5.6% |
| Juana Ave |)- Santa Maria St | Thursday, March 4, 2021 | 73.7% | 21.1% | 5.3% |

 $[\]ensuremath{^*}$ Occupancies over 85% are highlighted.

^{**} Cells that are blank represent absent data.



Parking Area: San Leandro

| Location | Street | Date | 0-4 Hours % | 4-9 Hours % | >9 Hours % |
|-----------|------------------------------------------|------------------------------|-------------|-------------|------------|
| | Bancroft Ave-(Juana Ave | Saturday, March 6, 2021 | 61.5% | 23.1% | 15.4% |
| | | Wednesday, March 10, 2021 | 62.5% | 12.5% | 25.0% |
| |)- Santa Maria St | Thursday, March 11, 2021 | 65.0% | 15.0% | 20.0% |
| | | Saturday, March 13, 2021 | 46.7% | 6.7% | 46.7% |
| | | Wednesday, March 3, 2021 | 37.5% | 12.5% | 50.0% |
| | Bancroft Ave-(Juana Ave)-San Jose St | Thursday, March 4, 2021 | 26.7% | 20.0% | 53.3% |
| Juana Ave | | Saturday, March 6, 2021 | 47.4% | 21.1% | 31.6% |
| Juana Ave | | Wednesday, March 10, 2021 | 37.5% | 25.0% | 37.5% |
| | | Thursday, March 11, 2021 | 35.3% | 23.5% | 41.2% |
| | | Saturday, March 13, 2021 | 27.8% | 33.3% | 38.9% |
| | | Wednesday, March 3, 2021 | 33.3% | 26.7% | 40.0% |
| | San Jose St-(Juana Ave | Thursday, March 4, 2021 | 38.9% | 38.9% | 22.2% |
| |)- Bancroft Ave | Saturday, March 6, 2021 | 41.2% | 29.4% | 29.4% |
| | | Wednesday, March 10, 2021 | 38.5% | 23.1% | 38.5% |

 $[\]ensuremath{^*}$ Occupancies over 85% are highlighted.

^{**} Cells that are blank represent absent data.



Parking Area: San Leandro

| Location | Street | Date | 0-4 Hours % | 4-9 Hours % | >9 Hours % |
|--------------|---------------------------|------------------------------|-------------|-------------|------------|
| | San Jose St-(Juana Ave | Thursday, March 11, 2021 | 50.0% | 14.3% | 35.7% |
| |)- Bancroft Ave | Saturday, March 13, 2021 | 33.3% | 11.1% | 55.6% |
| | Wednesday, 58.8% 23.5% | 23.5% | 17.6% | | |
| Juana Ave | | Thursday, March 4, 2021 | 46.7% | 20.0% | 33.3% |
| Juana Ave | Santa Maria St-(Juana | Saturday, March 6, 2021 | 17.6% | 52.9% | 29.4% |
| | Ave)-Bancroft Ave | Wednesday, March 10, 2021 | 42.9% | 42.9% | 14.3% |
| | | Thursday, March 11, 2021 | 43.8% | 25.0% | 31.3% |
| | | Saturday, March 13, 2021 | 41.2% | 29.4% | 29.4% |
| | | Wednesday, March 3, 2021 | 16.7% | 16.7% | 66.7% |
| | | Thursday, March 4, 2021 | 28.6% | 14.3% | 57.1% |
| San Jose St | Bridge Rd-(San Jose St)- | Saturday, March 6, 2021 | 33.3% | 33.3% | 33.3% |
| 3811 1056 31 | Estudillo Ave | Wednesday, March 10, 2021 | 50.0% | 12.5% | 37.5% |
| | | Thursday, March 11, 2021 | 37.5% | 62.5% | 0.0% |
| | | Saturday, March 13, 2021 | 0.0% | 33.3% | 66.7% |

 $[\]ensuremath{^*}$ Occupancies over 85% are highlighted.

^{**} Cells that are blank represent absent data.



Parking Area: San Leandro

| Location | Street | Date | 0-4 Hours % | 4-9 Hours % | >9 Hours % |
|--------------|----------------------------------------------|------------------------------|-------------|-------------|------------|
| | | Wednesday, March 3, 2021 | 0.0% | 100.0% | |
| | | Thursday, March 4, 2021 | 100.0% | | |
| | Estudillo Ave-(San Jose St)- Bridge Rd | Saturday, March 6, 2021 | 100.0% | | |
| | | Thursday, March 11, 2021 | 100.0% | 0.0% | 0.0% |
| | | Saturday, March 13, 2021 | 0.0% | 100.0% | 0.0% |
| | Estudillo Ave-(San Jose | Wednesday, March 3, 2021 | 66.7% | 0.0% | 33.3% |
| San Jose St | | Thursday, March 4, 2021 | 20.0% | 0.0% | 80.0% |
| 3411 1056 31 | | Saturday, March 6, 2021 | 20.0% | 20.0% | 60.0% |
| | St)-Joaquin Ave | Wednesday, March 10, 2021 | 33.3% | 16.7% | 50.0% |
| | | Thursday, March 11, 2021 | 50.0% | 25.0% | 25.0% |
| | | Saturday, March 13, 2021 | 33.3% | 33.3% | 33.3% |
| | | Wednesday, March 3, 2021 | 42.9% | 14.3% | 42.9% |
| | Joaquin Ave-(San Jose St)- Estudillo Ave | Thursday, March 4, 2021 | 37.5% | 25.0% | 37.5% |
| | | Saturday, March 6, 2021 | 25.0% | 25.0% | 50.0% |

 $[\]ensuremath{^*}$ Occupancies over 85% are highlighted.

^{**} Cells that are blank represent absent data.



Parking Area: San Leandro

| Location | Street | Date | 0-4 Hours % | 4-9 Hours % | >9 Hours % |
|--------------|----------------------------------------------|------------------------------|-------------|-------------|------------|
| | Joaquin Ave-(San Jose St)- Estudillo Ave | Wednesday, March 10, 2021 | 20.0% | 20.0% | 60.0% |
| | | Thursday, March 11, 2021 | 57.1% | 28.6% | 14.3% |
| | | Saturday, March 13, 2021 | 37.5% | 12.5% | 50.0% |
| | | Wednesday, March 3, 2021 | 14.3% | 14.3% | 71.4% |
| | | Thursday, March 4, 2021 | 0.0% | 20.0% | 80.0% |
| | Joaquin Ave-(San Jose St)-Juana Ave | Saturday, March 6, 2021 | 44.4% | 0.0% | 55.6% |
| San Jose St | | Wednesday, March 10, 2021 | 28.6% | 28.6% | 42.9% |
| 3811 1056 31 | | Thursday, March 11, 2021 | 62.5% | 12.5% | 25.0% |
| | | Saturday, March 13, 2021 | 28.6% | 42.9% | 28.6% |
| | | Wednesday, March 3, 2021 | 60.0% | 0.0% | 40.0% |
| | | Thursday, March 4, 2021 | 40.0% | 20.0% | 40.0% |
| | Juana Ave-(San Jose St)- Joaquin Ave | Saturday, March 6, 2021 | 0.0% | 0.0% | 100.0% |
| | Joaquin Ave-(San Jose St)-Juana Ave | Wednesday, March 10, 2021 | 0.0% | 0.0% | 100.0% |
| | | Thursday, March 11, 2021 | 0.0% | 0.0% | 100.0% |

 $[\]ensuremath{^*}$ Occupancies over 85% are highlighted.

^{**} Cells that are blank represent absent data.



Parking Area: San Leandro

| Location | Street | Date | 0-4 Hours % | 4-9 Hours % | >9 Hours % |
|---------------|-----------------------------------------------|------------------------------|-------------|-------------|------------|
| San Jose St | Juana Ave-(San Jose St)- Joaquin Ave | Saturday, March 13, 2021 | 33.3% | 0.0% | 66.7% |
| | | Wednesday, March 3, 2021 | 50.0% | 25.0% | 25.0% |
| | | Thursday, March 4, 2021 | 40.0% | 0.0% | 60.0% |
| | Bridge Rd-(San Rafael St | Saturday, March 6, 2021 | 50.0% | 16.7% | 33.3% |
| |)-Estudillo Ave | Wednesday, March 10, 2021 | 25.0% | 50.0% | 25.0% |
| | | Thursday, March 11, 2021 | 50.0% | 0.0% | 50.0% |
| | | Saturday, March 13, 2021 | 0.0% | 50.0% | 50.0% |
| San Rafael St | | Wednesday, March 3, 2021 | 28.6% | 14.3% | 57.1% |
| | | Thursday, March 4, 2021 | 33.3% | 16.7% | 50.0% |
| | Estudillo Ave-(San | Saturday, March 6, 2021 | 14.3% | 57.1% | 28.6% |
| | Rafael St)- Bridge Rd | Wednesday, March 10, 2021 | 0.0% | 40.0% | 60.0% |
| | | Thursday, March 11, 2021 | 20.0% | 20.0% | 60.0% |
| | | Saturday, March 13, 2021 | 14.3% | 14.3% | 71.4% |
| | Estudillo Ave-(San Rafael St)-Joaquin Ave | Wednesday, March 3, 2021 | 33.3% | 33.3% | 33.3% |

 $[\]ensuremath{^*}$ Occupancies over 85% are highlighted.

^{**} Cells that are blank represent absent data.



Parking Area: San Leandro

| Location | Street | Date | 0-4 Hours % | 4-9 Hours % | >9 Hours % |
|----------------|-----------------------------------------------|------------------------------|----------------------------------------------------------------------------------------------------------------------------------------------------------------------------------------------------------------------------------------------------------------------------------------------------------------------------------------------------------------------------------------------------------------------------------------------------------------------------------------------------------------------------------------------------------------------------------------------------------------------------------------------------------------------------------------------------------------------------------------------------------------------------------------------------------------------------------------------------------------------------------------------------------------------------------------------------------------------------------------------------------------------------------------------------------------------------------------------------------------------------------------------------------------------------------------------------------------------------------------------------------------------------------------------------------------------|-------------|------------|
| | | Thursday, March 4, 2021 | 50.0% | 0.0% | 50.0% |
| | | Saturday, March 6, 2021 | 0.0% | 50.0% | 50.0% |
| | Estudillo Ave-(San Rafael St)-Joaquin Ave | Wednesday, March 10, 2021 | 0.0% | 0.0% | 100.0% |
| | | Thursday, March 11, 2021 | 0.0% | 100.0% | |
| | | Saturday, March 13, 2021 | 0.0% | 66.7% | 33.3% |
| San Rafael St | | Wednesday, March 3, 2021 | 0.0% | 0.0% | 100.0% |
| | Joaquin Ave-(San Rafael | Thursday, March 4, 2021 | 0.0% | 0.0% | 100.0% |
| | | Saturday, March 6, 2021 | 0.0% | 100.0% | |
| | St)- Estudillo Ave | Wednesday, March 10, 2021 | 0.0% | 100.0% | |
| | | Thursday, March 11, 2021 | 50.0% | 0.0% | 50.0% |
| | | Saturday, March 13, 2021 | 0.0% | 0.0% | 100.0% |
| | | Wednesday, March 3, 2021 | 0.0% | 25.0% | 75.0% |
| Santa Maria St | Dolores Ave-(Santa Maria St)- Juana Ave | Thursday, March 4, 2021 | 0.0% | 12.5% | 87.5% |
| | | Saturday, March 6, 2021 | rsday, 11, 2021 ay, March 2021 nesday, 13, 2021 rsday, 14, 2021 ay, March 2021 0.0% 0.0% 0.0% 100.0% 100.0% 100.0% 100.0% 100.0% 100.0% 100.0% 100.0% 100.0% 100.0% 100.0% 100.0% 100.0% 100.0% 100.0% 100.0% 100.0% 100.0% 100.0% 100.0% 100.0% 100.0% 100.0% 100.0% 100.0% 100.0% 100.0% 100.0% 100.0% 100.0% 100.0% 100.0% 100.0% 100.0% 100.0% 100.0% 100.0% 100.0% 100.0% 100.0% 100.0% 100.0% 100.0% 100.0% 100.0% 100.0% 100.0% 100.0% 100.0% 100.0% 100.0% 100.0% 100.0% 100.0% 100.0% 100.0% 100.0% 100.0% 100.0% 100.0% 100.0% 100.0% 100.0% 100.0% 100.0% 100.0% 100.0% 100.0% 100.0% 100.0% 100.0% 100.0% 100.0% 100.0% 100.0% 100.0% 100.0% 100.0% 100.0% 100.0% 100.0% 100.0% 100.0% 100.0% 100.0% 100.0% 100.0% 100.0% 100.0% 100.0% 100.0% 100.0% 100.0% 100.0% 100.0% 100.0% 100.0% 100.0% 100.0% 100.0% 100.0% 100.0% 100.0% 100.0% 100.0% 100.0% 100.0% 100.0% 100.0% 100.0% 100.0% 100.0% 100.0% 100.0% 100.0% 100.0% 100.0% 100.0% 100.0% 100.0% 100.0% 100.0% 100.0% 100.0% 100.0% 100.0% 100.0% 100.0% 100.0% 100.0% 100.0% 100.0% 100.0% 100.0% 100.0% 100.0% 100.0% 100.0% 100.0% 100.0% 100.0% 100.0% 100.0% 100.0% 100.0% 100.0% | 50.0% | |

 $[\]ensuremath{^*}$ Occupancies over 85% are highlighted.

^{**} Cells that are blank represent absent data.



Parking Area: San Leandro

| Location | Street | Date | 0-4 Hours % | 4-9 Hours % | >9 Hours % |
|-------------------|-------------------------------------------------|-------------------------------------------------------------------------------------------------------------------------------------------------------------------------------------------------------------------------------------------------------------------------------------------------------------------------------------------------------------------------------------------------|-------------|-------------|------------|
| | Dolores Ave-(Santa Maria St)- Juana Ave | Wednesday, March 10, 2021 | 28.6% | 0.0% | 71.4% |
| | | Thursday, March 11, 2021 | 12.5% | 25.0% | 62.5% |
| | | Saturday, March 13, 2021 | 0.0% | 0.0% | 100.0% |
| | | Wednesday, March 3, 2021 | 80.0% | 0.0% | 20.0% |
| | | Thursday, March 4, 2021 | 60.0% | 40.0% | 0.0% |
| | Estudillo Ave-(Santa Maria St)-Joaquin Ave | Saturday, March 6, 2021 | 40.0% | 40.0% | 20.0% |
| Santa Maria St | | Wednesday, March 10, 2021 | 66.7% | 22.2% | 11.1% |
| Salita ivialia St | | Saturday, March 13, 2021 Wednesday, March 3, 2021 Thursday, March 4, 2021 Saturday, March 6, 2021 Wednesday, March 10, 2021 Thursday, March 11, 2021 Saturday, March 13, 2021 Wednesday, March 3, 2021 Thursday, March 3, 2021 Thursday, March 4, 2021 Saturday, March 13, 2021 Saturday, March 13, 2021 Saturday, March 13, 2021 Thursday, March 4, 2021 Saturday, March 6, 2021 | 50.0% | 33.3% | 16.7% |
| | | | 0.0% | 20.0% | 80.0% |
| | | | 42.9% | 28.6% | 28.6% |
| | | | 66.7% | 16.7% | 16.7% |
| | Joaquin Ave-(Santa Maria St)- Estudillo Ave | | 33.3% | 50.0% | 16.7% |
| | | Wednesday, March 10, 2021 | 66.7% | 22.2% | 11.1% |
| | | Thursday, March 11, 2021 | 100.0% | 0.0% | 0.0% |

 $[\]ensuremath{^*}$ Occupancies over 85% are highlighted.

^{**} Cells that are blank represent absent data.



Parking Area: San Leandro

| Location | Street | Date | 0-4 Hours % | 4-9 Hours % | >9 Hours % |
|----------------|-------------------------------------------------|------------------------------|-------------|-------------|------------|
| | Joaquin Ave-(Santa Maria St)- Estudillo Ave | Saturday, March 13, 2021 | 25.0% | 50.0% | 25.0% |
| | | Wednesday, March 3, 2021 | 25.0% | 50.0% | 25.0% |
| | | Thursday, March 4, 2021 | 50.0% | 12.5% | 37.5% |
| | Joaquin Ave-(Santa | Saturday, March 6, 2021 | 14.3% | 0.0% | 85.7% |
| | Maria St)-Juana Ave | Wednesday, March 10, 2021 | 28.6% | 42.9% | 28.6% |
| | | Thursday, March 11, 2021 | 16.7% | 0.0% | 83.3% |
| Santa Maria St | | Saturday, March 13, 2021 | 0.0% | 33.3% | 66.7% |
| Santa Mana St | | Wednesday, March 3, 2021 | 40.0% | 60.0% | 0.0% |
| | | Thursday, March 4, 2021 | 33.3% | 50.0% | 16.7% |
| | Juana Ave-(Santa Maria | Saturday, March 6, 2021 | 0.0% | 0.0% | 100.0% |
| | St)- Joaquin Ave | Wednesday, March 10, 2021 | 50.0% | 50.0% | 0.0% |
| | | Thursday, March 11, 2021 | 87.5% | 12.5% | 0.0% |
| | | Saturday, March 13, 2021 | 50.0% | 25.0% | 25.0% |
| | Juana Ave-(Santa Maria St)-Dolores Ave | Wednesday, March 3, 2021 | 16.7% | 0.0% | 83.3% |

 $[\]ensuremath{^*}$ Occupancies over 85% are highlighted.

^{**} Cells that are blank represent absent data.



Parking Area: San Leandro

| Location | Street | Date | 0-4 Hours % | 4-9 Hours % | >9 Hours % |
|----------------|--------------------------------------------|------------------------------|-------------|-------------|------------|
| | | Thursday, March 4, 2021 | 16.7% | 16.7% | 66.7% |
| | | Saturday, March 6, 2021 | 25.0% | 12.5% | 62.5% |
| Santa Maria St | Juana Ave-(Santa Maria St)-Dolores Ave | Wednesday, March 10, 2021 | 30.0% | 30.0% | 40.0% |
| | | Thursday, March 11, 2021 | 28.6% | 14.3% | 57.1% |
| | | Saturday, March 13, 2021 | 33.3% | 33.3% | 33.3% |

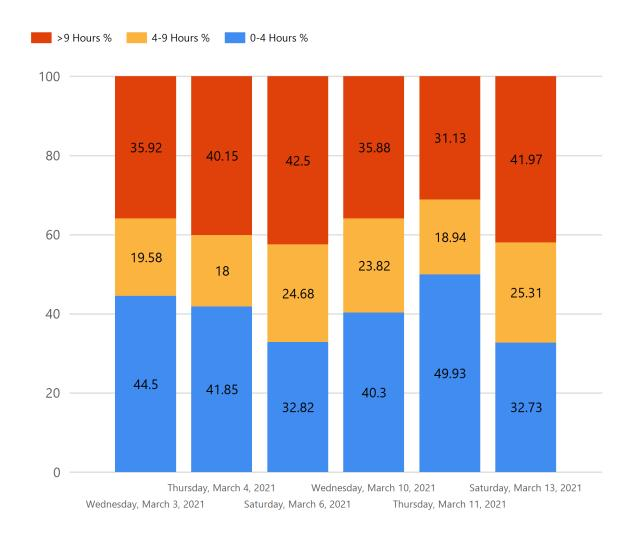
 $[\]ensuremath{^*}$ Occupancies over 85% are highlighted.

^{**} Cells that are blank represent absent data.



Parking Area: San Leandro

Chart 1.1 Turnover by Date and Block-Face



 $[\]boldsymbol{^*}$ Occupancies over 85% are highlighted.

^{**} Cells that are blank represent absent data.



Parking Area: San Leandro

Collection Range: 3/3/21, 3/4/21, 3/6/21 3/10/21, 3/11/21, and 3/13/21

Table 2.1 Turnover by Day of the Week and Block-Face

| Location | Street | Day of the Week | 0-4 Hours % | 4-9 Hours % | >9 Hours % |
|--------------|----------------------------------------------|--------------------|-------------|-------------|------------|
| | | Wednesday | 33.3% | 26.7% | 40.0% |
| | Dolores Ave-(Bancroft Ave)- Juana Ave | Thursday | 37.5% | 37.5% | 25.0% |
| | rive y suamarive | Saturday | 50.0% | 11.1% | 38.9% |
| | | Wednesday | 83.3% | 16.7% | 0.0% |
| | Estudillo Ave-(Bancroft Ave)-Joaquin Ave | Thursday | 73.3% | 26.7% | 0.0% |
| | rive y souquiii rive | Saturday | 87.5% | 0.0% | 12.5% |
| | | Wednesday | 37.5% | 62.5% | 0.0% |
| Bancroft Ave | Joaquin Ave-(Bancroft Ave)-Juana Ave | Thursday | 40.0% | 60.0% | 0.0% |
| | /we / sauna /we | Saturday | 60.0% | 20.0% | 20.0% |
| | | Wednesday | 80.0% | 6.7% | 13.3% |
| | Juana Ave-(Bancroft Ave)- Joaquin Ave | Thursday | 82.4% | 5.9% | 11.8% |
| |) Jouquii Ave | Saturday | 14.3% | 42.9% | 42.9% |
| | | Wednesday | 86.7% | 6.7% | 6.7% |
| | Juana Ave-(Bancroft Ave)-Dolores Ave | Thursday | 54.5% | 0.0% | 45.5% |
| | y Bolores / We | Saturday | 53.3% | 20.0% | 26.7% |
| | | Wednesday | 21.7% | 13.0% | 65.2% |
| | San Jose St-(Bridge Road)-San Rafael St | Thursday | 29.6% | 7.4% | 63.0% |
| Duides Day I | , san naraci st | Saturday | 45.9% | 27.0% | 27.0% |
| Bridge Road | | Wednesday | 53.3% | 13.3% | 33.3% |
| | San Rafael St-(Bridge Road)- San Jose St | Thursday | 45.0% | 25.0% | 30.0% |
| | Roda / Jan Jose St | Saturday | 20.0% | 46.7% | 33.3% |

 $[\]boldsymbol{^*}$ Occupancies over 85% are highlighted.

Report Run on 5/3/2021 Page 22 of 29

^{**} Cells that are blank represent absent data.



Parking Area: San Leandro

| Location | Street | Day of the Week | 0-4 Hours % | 4-9 Hours % | >9 Hours % |
|---------------|--------------------------------------------------|--------------------|-------------|-------------|------------|
| Callan Ave | | Wednesday | 37.8% | 20.0% | 42.2% |
| | Huff Ave-(Callan Ave)- Bancroft Ave | Thursday | 46.0% | 16.0% | 38.0% |
| | | Saturday | 32.0% | 30.0% | 38.0% |
| | | Wednesday | 38.2% | 8.8% | 52.9% |
| | Bancroft Ave-(Dolores Ave)- Santa Maria St | Thursday | 38.2% | 20.6% | 41.2% |
| Dolores Ave | | Saturday | 45.7% | 17.1% | 37.1% |
| Dolores Ave | | Wednesday | 51.5% | 12.1% | 36.4% |
| | Santa Maria St-(Dolores Ave)-Bancroft Ave | Thursday | 30.3% | 21.2% | 48.5% |
| | , and , building the | Saturday | 13.3% | 30.0% | 56.7% |
| | Bancroft Ave-(Estudillo Ave)- Santa Maria St | Wednesday | 70.0% | 24.0% | 6.0% |
| | | Thursday | 79.6% | 11.1% | 9.3% |
| | | Saturday | 51.4% | 21.6% | 27.0% |
| | | Wednesday | 40.0% | 15.0% | 45.0% |
| | Bancroft Ave-(Estudillo Ave)-San Jose St | Thursday | 29.4% | 23.5% | 47.1% |
| Estudillo Ave | , | Saturday | 44.4% | 11.1% | 44.4% |
| Estudillo Ave | | Wednesday | 45.5% | 0.0% | 54.5% |
| | Huff Ave-(Estudillo Ave)-Santa Maria St | Thursday | 50.0% | 0.0% | 50.0% |
| | , sama mana se | Saturday | 36.4% | 18.2% | 45.5% |
| | | Wednesday | 75.0% | 0.0% | 25.0% |
| | San Jose St-(Estudillo Ave)- Bancroft Ave | Thursday | 66.7% | 16.7% | 16.7% |
| | | Saturday | 25.0% | 50.0% | 25.0% |

^{*} Occupancies over 85% are highlighted.

^{**} Cells that are blank represent absent data.



Parking Area: San Leandro

| Location | Street | Day of the Week | 0-4 Hours % | 4-9 Hours % | >9 Hours % |
|---------------|--------------------------------------------------|--------------------|-------------|-----------------------------------------------------------------------------------------------|------------|
| | San Jose St-(Estudillo Ave)- San Rafael St | Wednesday | 20.8% | 20.8% | 58.3% |
| | | Thursday | 25.0% | 32.1% | 42.9% |
| | /we / Surmarder St | Saturday | 4.2% | 29.2% | 66.7% |
| | | Wednesday | 50.0% | 16.7% | 33.3% |
| | San Rafael St-(Estudillo Ave)- San Jose St | Thursday | 52.9% | 11.8% | 35.3% |
| Estudillo Ave | Ave y surrose st | Saturday | 36.4% | 22.7% | 40.9% |
| | Santa Maria St- (Estudillo Ave)- Huff Ave | Saturday | 40.0% | 20.0% | 40.0% |
| | Santa Maria St- | Wednesday | 54.5% | 27.3% 13.5% | 18.2% |
| | (Estudillo Ave)-Bancroft | Thursday | 67.6% | 13.5% | 18.9% |
| | Ave | Saturday | 68.8% | 12.5% | 18.8% |
| | | Wednesday | 40.0% | 10.0% | 50.0% |
| | Callan Ave-(Huff Ave)- Estudillo Ave | Thursday | 50.0% | 0.0% | 50.0% |
| 11££ A | Estadino / We | Saturday | 29.4% | 11.8% | 58.8% |
| Huff Ave | | Wednesday | 26.9% | 15.4% | 57.7% |
| | Estudillo Ave-(Huff Ave)- Callan Ave | Thursday | 37.9% | 6.9% | 55.2% |
| | , culturitive | Saturday | 20.0% | 12.0% | 68.0% |
| | | Wednesday | 47.4% | 26.3% | 26.3% |
| | Bancroft Ave-(Joaquin Ave)- Santa Maria St | Thursday | 53.7% | 17.1% | 29.3% |
| Joaquin Ave | Two j Sunta Maria St | Saturday | 35.3% | 32.1% 29.2% 16.7% 11.8% 22.7% 20.0% 27.3% 13.5% 12.5% 10.0% 0.0% 11.8% 15.4% 6.9% 12.0% 26.3% | 44.1% |
| | Bancroft Ave-(Joaquin | Wednesday | 100.0% | 0.0% | |
| | Ave)-San Jose St | Thursday | 100.0% | 0.0% | |

^{*} Occupancies over 85% are highlighted.

^{**} Cells that are blank represent absent data.



Parking Area: San Leandro

| Location | Street | Day of the Week | 0-4 Hours % | 4-9 Hours % | >9 Hours % |
|-------------|----------------------------------------------|--------------------|-------------|------------------------------------------------------------------------------------------------------------------|------------|
| | Bancroft Ave-(Joaquin A | Saturday | 100.0% | 0.0% | |
| | | Wednesday | 50.0% | 25.0% | 25.0% |
| | San Jose St-(Joaquin Ave)- Bancroft Ave | Thursday | 63.6% | 9.1% | 27.3% |
| | , Banerore, we | Saturday | 28.6% | 25.0% 9.1% 14.3% 36.7% 15.4% 20.7% 19.2% 36.7% 28.0% 28.9% 31.0% 32.4% 26.5% | 57.1% |
| | | | 53.3% | | |
| | San Jose St-(Joaquin Ave)-San Rafael St | Thursday | 11.5% | 15.4% | 73.1% |
| Joaquin Ave | y sun Raider se | Saturday | 24.1% | 20.7% | 55.2% |
| | | Wednesday | 46.2% | 19.2% | 34.6% |
| | San Rafael St-(Joaquin Ave)- San Jose St | Thursday | 43.3% | 36.7% | 20.0% |
| | Ave j- Jan Jose St | Saturday | 36.0% | 28.0% | 36.0% |
| | | Wednesday | 36.8% | 28.9% | 34.2% |
| | Santa Maria St-(Joaquin Ave)-Bancroft Ave | Thursday | 35.7% | 31.0% | 33.3% |
| | Ave j balleroft Ave | Saturday | 40.5% | 32.4% | 27.0% |
| | | Wednesday | 58.8% | 26.5% | 14.7% |
| | Bancroft Ave-(Juana Ave)- Santa Maria St | Thursday | 69.2% | 17.9% | 12.8% |
| | j- Santa Wana St | Saturday | 56.1% | 17.1% | 26.8% |
| | | Wednesday | 37.5% | 18.8% | 43.8% |
| Juana Ave | Bancroft Ave-(Juana Ave)-San Jose St | Thursday | 31.3% | 21.9% | 46.9% |
| | j-3an 103€ 3t | Saturday | 37.8% | 27.0% | 35.1% |
| | | Wednesday | 35.7% | 25.0% | 39.3% |
| | San Jose St-(Juana Ave)- Bancroft Ave | Thursday | 43.8% | 28.1% | 28.1% |
| | j- bancion Ave | Saturday | 37.1% | 20.0% | 42.9% |

^{*} Occupancies over 85% are highlighted.

^{**} Cells that are blank represent absent data.



Parking Area: San Leandro

| Location | Street | Day of the Week | 0-4 Hours % | 4-9 Hours % | >9 Hours % |
|-------------|----------------------------------------------|--------------------|-------------|-------------|------------|
| Juana Ave | Santa Maria St-(Juana Ave)-Bancroft Ave | Wednesday | 51.6% | 32.3% | 16.1% |
| | | Thursday | 45.2% | 22.6% | 32.3% |
| | | Saturday | 29.4% | 41.2% | 29.4% |
| | Bridge Rd-(San Jose St)- Estudillo Ave | Wednesday | 35.7% | 14.3% | 50.0% |
| | | Thursday | 33.3% | 40.0% | 26.7% |
| | | Saturday | 16.7% | 33.3% | 50.0% |
| | Estudillo Ave-(San Jose St)- Bridge Rd | Wednesday | 0.0% | 100.0% | |
| | | Thursday | 100.0% | 0.0% | 0.0% |
| | | Saturday | 33.3% | 66.7% | 0.0% |
| | Estudillo Ave-(San Jose St)-Joaquin Ave | Wednesday | 50.0% | 8.3% | 41.7% |
| San Jose St | | Thursday | 38.5% | 15.4% | 46.2% |
| | | Saturday | 28.6% | 28.6% | 42.9% |
| | Joaquin Ave-(San Jose St)- Estudillo Ave | Wednesday | 33.3% | 16.7% | 50.0% |
| | | Thursday | 46.7% | 26.7% | 26.7% |
| | | Saturday | 31.3% | 18.8% | 50.0% |
| | Joaquin Ave-(San Jose St)-Juana Ave | Wednesday | 21.4% | 21.4% | 57.1% |
| | | Thursday | 38.5% | 15.4% | 46.2% |
| | | Saturday | 37.5% | 18.8% | 43.8% |
| | Juana Ave-(San Jose St)- Joaquin Ave | Wednesday | 42.9% | 0.0% | 57.1% |
| | | Thursday | 25.0% | 12.5% | 62.5% |
| | | Saturday | 20.0% | 0.0% | 80.0% |

^{*} Occupancies over 85% are highlighted.

^{**} Cells that are blank represent absent data.



Parking Area: San Leandro

| Location | Street | Day of the Week | 0-4 Hours % | 4-9 Hours % | >9 Hours % |
|----------------|-------------------------------------------------|--------------------|-------------|-------------|------------|
| San Rafael St | Bridge Rd-(San Rafael St)-Estudillo Ave | Wednesday | 37.5% | 37.5% | 25.0% |
| | | Thursday | 45.5% | 0.0% | 54.5% |
| | | Saturday | 30.0% | 30.0% | 40.0% |
| | Estudillo Ave-(San Rafael St)- Bridge Rd | Wednesday | 16.7% | 25.0% | 58.3% |
| | | Thursday | 27.3% | 18.2% | 54.5% |
| | | Saturday | 14.3% | 35.7% | 50.0% |
| | Estudillo Ave-(San Rafael St)-Joaquin Ave | Wednesday | 25.0% | 25.0% | 50.0% |
| | | Thursday | 33.3% | 33.3% | 33.3% |
| | | Saturday | 0.0% | 60.0% | 40.0% |
| | Joaquin Ave-(San Rafael St)- Estudillo Ave | Wednesday | 0.0% | 50.0% | 50.0% |
| | | Thursday | 33.3% | 0.0% | 66.7% |
| | | Saturday | 0.0% | 50.0% | 50.0% |
| Santa Maria St | Dolores Ave-(Santa Maria St)- Juana Ave | Wednesday | 13.3% | 13.3% | 73.3% |
| | | Thursday | 6.3% | 18.8% | 75.0% |
| | | Saturday | 21.1% | 10.5% | 68.4% |
| | Estudillo Ave-(Santa Maria St)-Joaquin Ave | Wednesday | 71.4% | 14.3% | 14.3% |
| | | Thursday | 54.5% | 36.4% | 9.1% |
| | | Saturday | 20.0% | 30.0% | 50.0% |
| | Joaquin Ave-(Santa Maria St)- Estudillo Ave | Wednesday | 56.3% | 25.0% | 18.8% |
| | | Thursday | 77.8% | 11.1% | 11.1% |
| | | Saturday | 30.0% | 50.0% | 20.0% |

^{*} Occupancies over 85% are highlighted.

^{**} Cells that are blank represent absent data.



Parking Area: San Leandro

| Location | Street | Day of the Week | 0-4 Hours % | 4-9 Hours % | >9 Hours % |
|----------------|---------------------------------------------|--------------------|-------------|-------------|------------|
| Santa Maria St | Joaquin Ave-(Santa Maria St)-Juana Ave | Wednesday | 26.7% | 46.7% | 26.7% |
| | | Thursday | 35.7% | 7.1% | 57.1% |
| | | Saturday | 7.7% | 15.4% | 76.9% |
| | Juana Ave-(Santa Maria St)- Joaquin Ave | Wednesday | 44.4% | 55.6% | 0.0% |
| | | Thursday | 64.3% | 28.6% | 7.1% |
| | | Saturday | 33.3% | 16.7% | 50.0% |
| | Juana Ave-(Santa Maria St)-Dolores Ave | Wednesday | 25.0% | 18.8% | 56.3% |
| | | Thursday | 23.1% | 15.4% | 61.5% |
| | | Saturday | 29.4% | 23.5% | 47.1% |

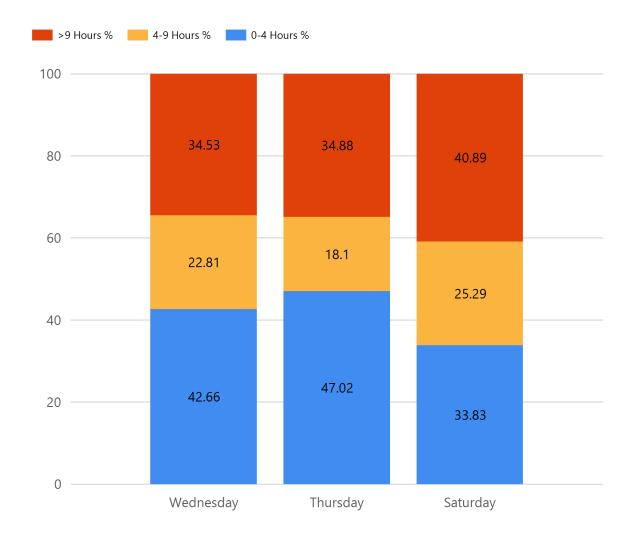
 $[\]ensuremath{^*}$ Occupancies over 85% are highlighted.

^{**} Cells that are blank represent absent data.



Parking Area: San Leandro

Chart 2.1 Turnover by Day of the Week and Block-Face



 $[\]ensuremath{^*}$ Occupancies over 85% are highlighted.

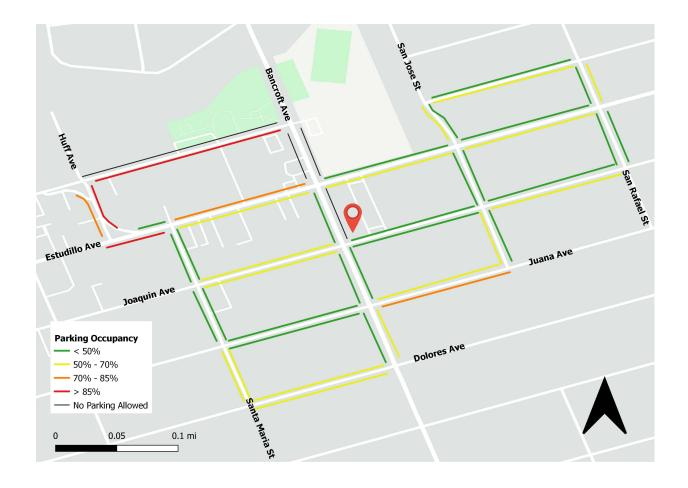
^{**} Cells that are blank represent absent data.



Parking Area: San Leandro 1388 Bancroft

Collection Range: 3/3/21, 3/4/21, 3/6/21 3/10/21, 3/11/21, and 3/13/21

Map 1.1 Wednesday Average % Occupancy



City of San Leandro

Rapid Parking Report

Report Run on 5/3/2021

Page 1 of 12



Parking Area: San Leandro 1388 Bancroft

Collection Range: 3/3/21, 3/4/21, 3/6/21 3/10/21, 3/11/21, and 3/13/21

Map 1.2 Wednesday Morning Average % Occupancy



City of San Leandro

Rapid Parking Report

Report Run on 5/3/2021

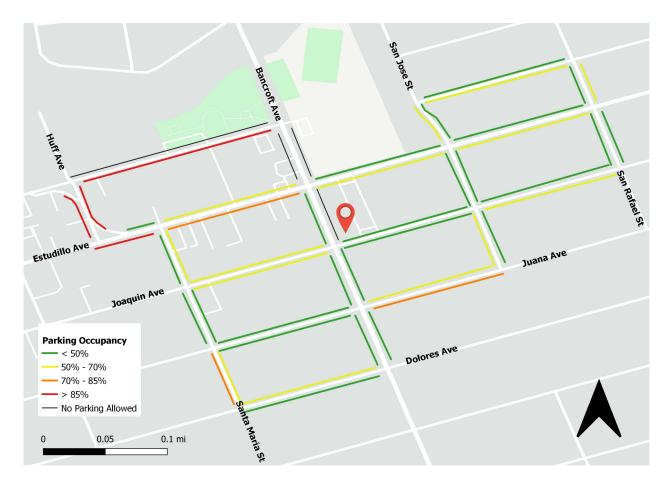
Page 2 of 12



Parking Area: San Leandro 1388 Bancroft

Collection Range: 3/3/21, 3/4/21, 3/6/21 3/10/21, 3/11/21, and 3/13/21

Map 1.3 Wednesday Afternoon Average % Occupancy



City of San Leandro

Rapid Parking Report

Report Run on 5/3/2021

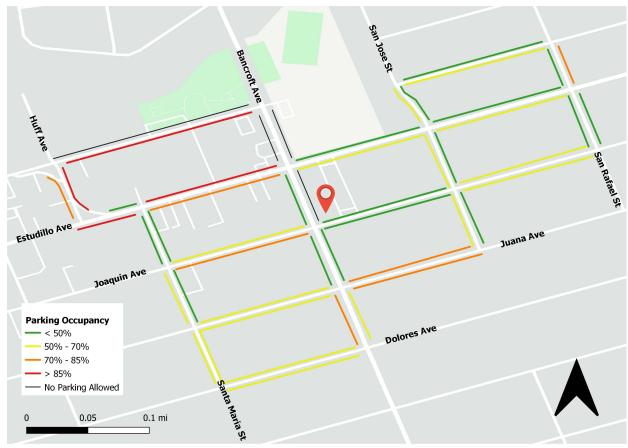
Page 3 of 12



Parking Area: San Leandro 1388 Bancroft

Collection Range: 3/3/21, 3/4/21, 3/6/21 3/10/21, 3/11/21, and 3/13/21

Map 1.4 Wednesday Evening Average % Occupancy



City of San Leandro

Rapid Parking Report

Report Run on 5/3/2021

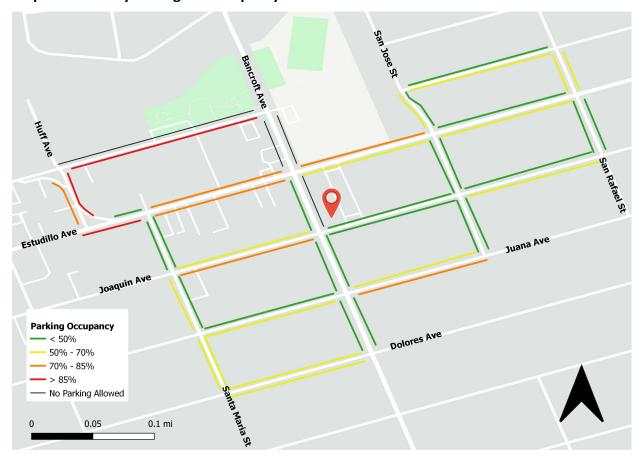
Page 4 of 12



Parking Area: San Leandro 1388 Bancroft

Collection Range: 3/3/21, 3/4/21, 3/6/21 3/10/21, 3/11/21, and 3/13/21

Map 2.1 Thursday Average % Occupancy



City of San Leandro

Rapid Parking Report

Report Run on 5/3/2021

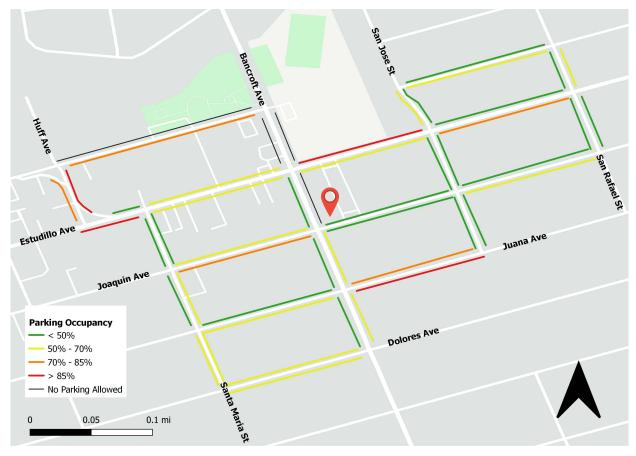
Page 5 of 12



Parking Area: San Leandro 1388 Bancroft

Collection Range: 3/3/21, 3/4/21, 3/6/21 3/10/21, 3/11/21, and 3/13/21

Map 2.2 Thursday Morning Average % Occupancy



City of San Leandro

Rapid Parking Report

Report Run on 5/3/2021

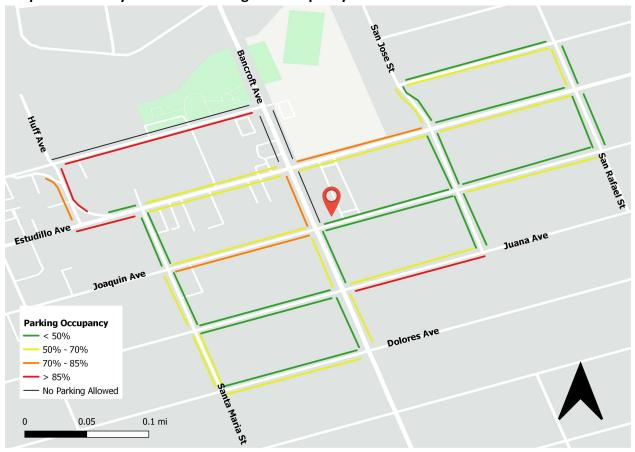
Page 6 of 12



Parking Area: San Leandro 1388 Bancroft

Collection Range: 3/3/21, 3/4/21, 3/6/21 3/10/21, 3/11/21, and 3/13/21

Map 2.3 Thursday Afternoon Average % Occupancy



City of San Leandro

Rapid Parking Report

Report Run on 5/3/2021

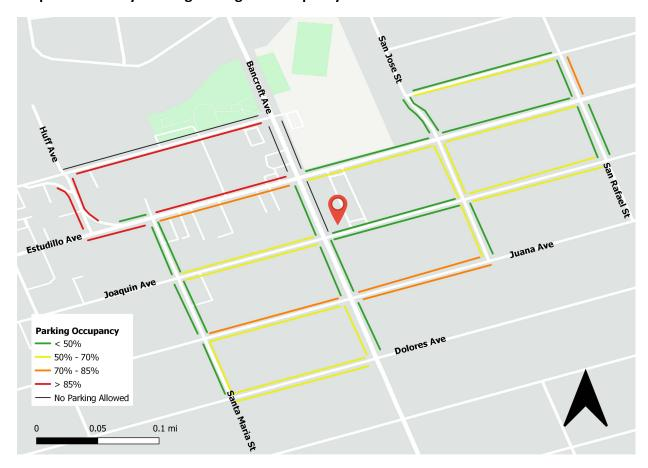
Page 7 of 12



Parking Area: San Leandro 1388 Bancroft

Collection Range: 3/3/21, 3/4/21, 3/6/21 3/10/21, 3/11/21, and 3/13/21

Map 2.4 Thursday Evening Average % Occupancy



City of San Leandro

Rapid Parking Report

Report Run on 5/3/2021

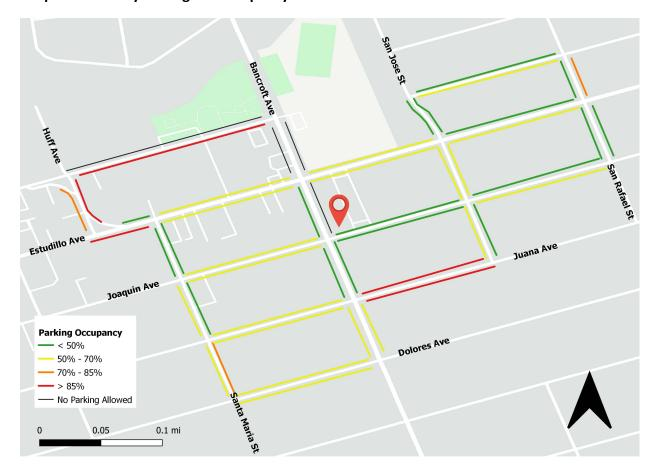
Page 8 of 12



Parking Area: San Leandro 1388 Bancroft

Collection Range: 3/3/21, 3/4/21, 3/6/21 3/10/21, 3/11/21, and 3/13/21

Map 3.1 Saturday Average % Occupancy



City of San Leandro

Rapid Parking Report

Report Run on 5/3/2021

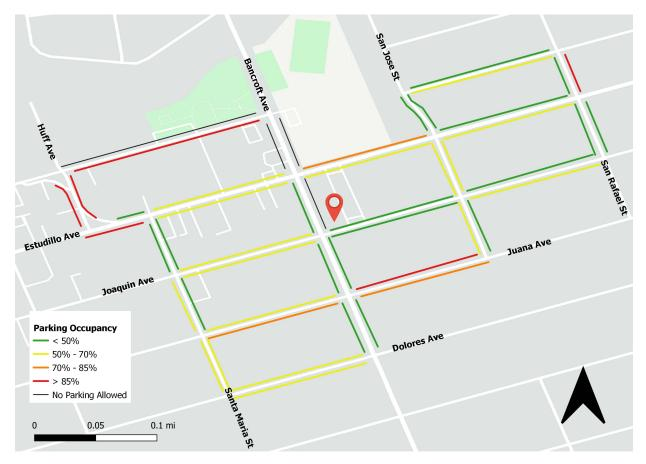
Page 9 of 12



Parking Area: San Leandro 1388 Bancroft

Collection Range: 3/3/21, 3/4/21, 3/6/21 3/10/21, 3/11/21, and 3/13/21

Map 3.2 Saturday Morning Average % Occupancy



City of San Leandro

Rapid Parking Report

Report Run on 5/3/2021

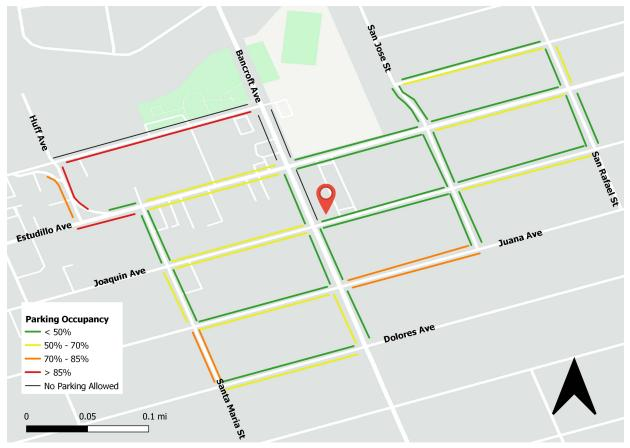
Page 10 of 12



Parking Area: San Leandro 1388 Bancroft

Collection Range: 3/3/21, 3/4/21, 3/6/21 3/10/21, 3/11/21, and 3/13/21

Map 3.3 Saturday Afternoon Average % Occupancy



City of San Leandro

Rapid Parking Report

Report Run on 5/3/2021

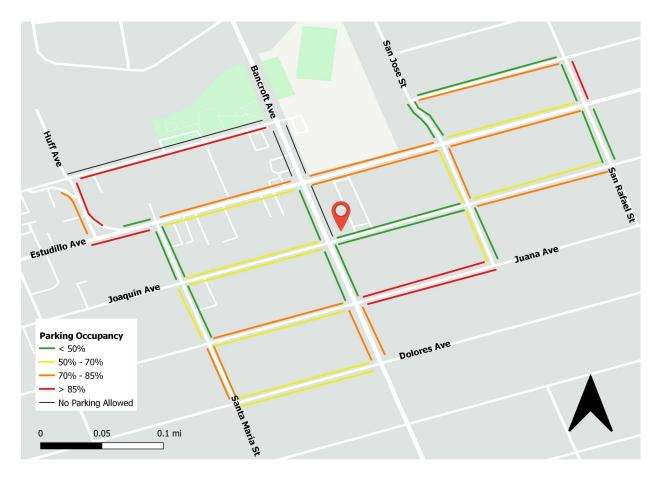
Page 11 of 12



Parking Area: San Leandro 1388 Bancroft

Collection Range: 3/3/21, 3/4/21, 3/6/21 3/10/21, 3/11/21, and 3/13/21

Map 3.4 Saturday Evening Average % Occupancy



City of San Leandro

Rapid Parking Report

Report Run on 5/3/2021

Page 12 of 12